

Note: Units shown in brackets [] are metric and are in millimeters (mm) unless other units are shown.



CONSTRUCTION TRAFFIC CONTROL TWO LANE

MILE [1.6 km], OR IF OUTSIDE OF THE REGULAR CONSTRUCTION AREA.

DELINEATORS WHERE DELINEATORS

THE ENGINEER ACCORDING TO THE CONDITION OF THE MILLED SURFACE.

GROOVED (MILLED) SURFACE

EXISTING DELINEATORS OR

TUBULAR MARKERS

ARE NOT PRESENT.

LEGEND

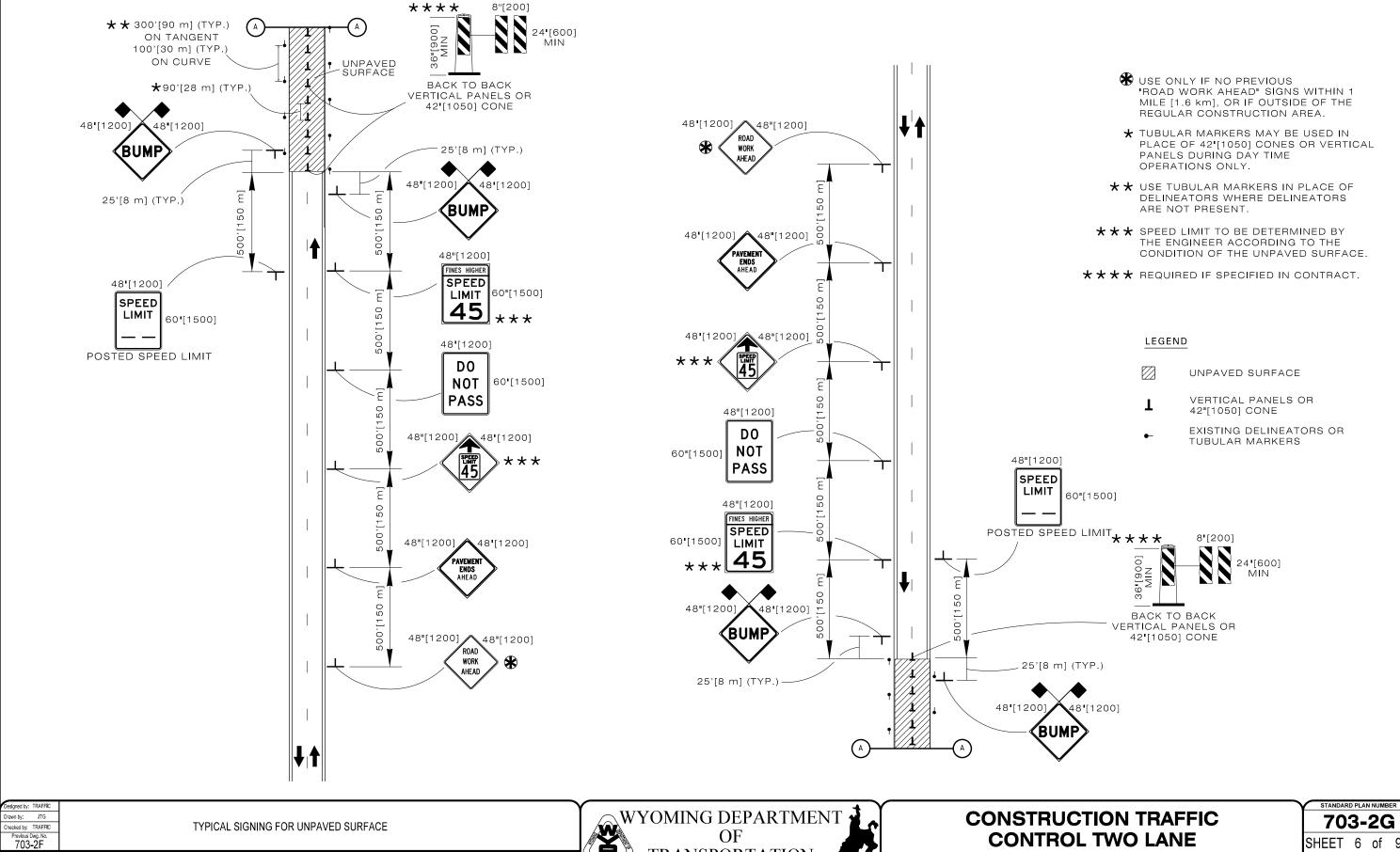
703-2G SHEET 5 of 9

ssued by: TRAFFIC PROGRAM

STANDARD PLAN NUMBER

ate Issued; OCTOBER, 2018

STANDARD PLAN



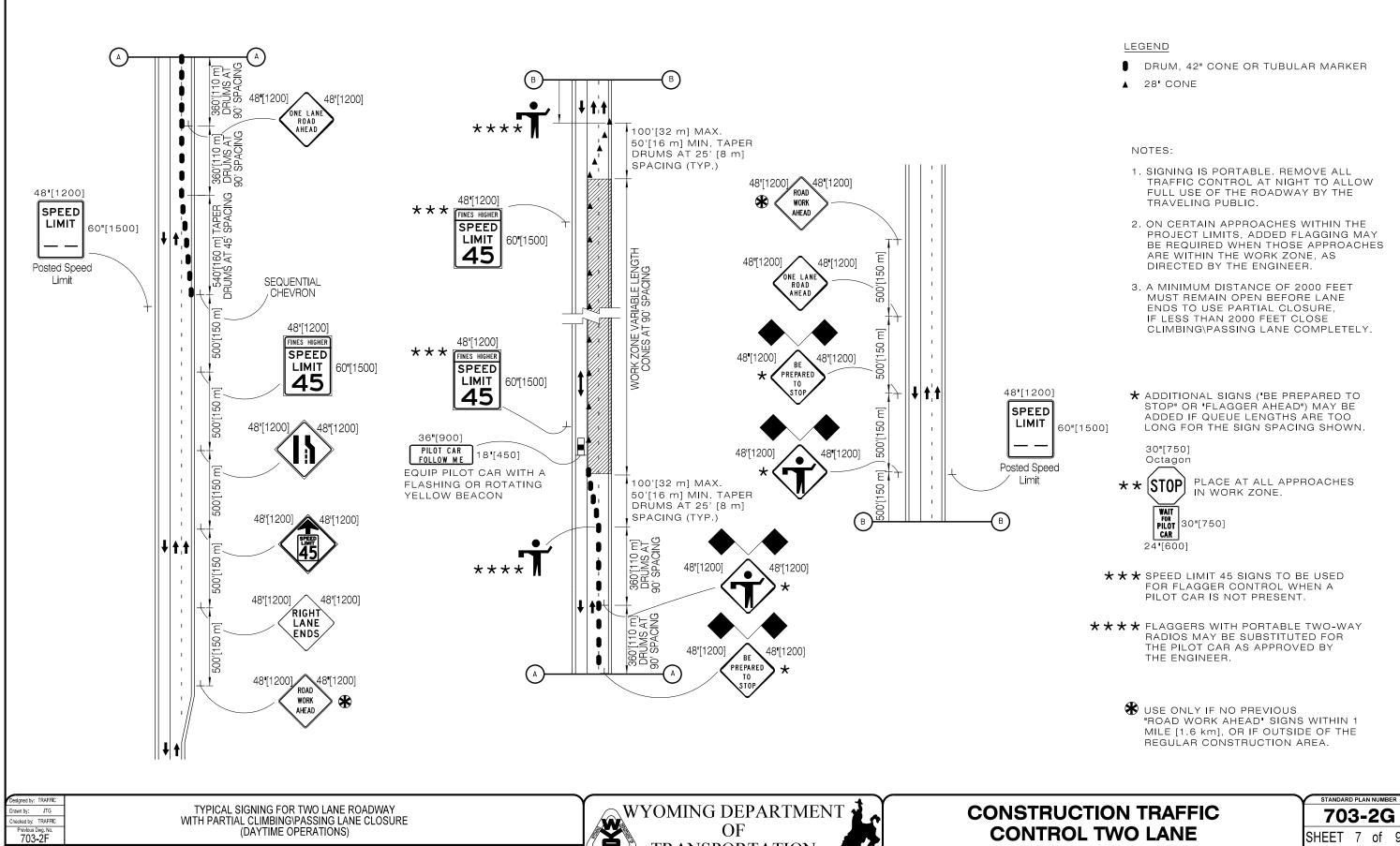
Note: Units shown in brackets [] are metric and are in millimeters (mm) unless other units are shown.



CONTROL TWO LANE

SHEET 6 of 9

ssued by: TRAFFIC PROGRAM STANDARD PLAN ate Issued; OCTOBER, 2018



TRANSPORTATION

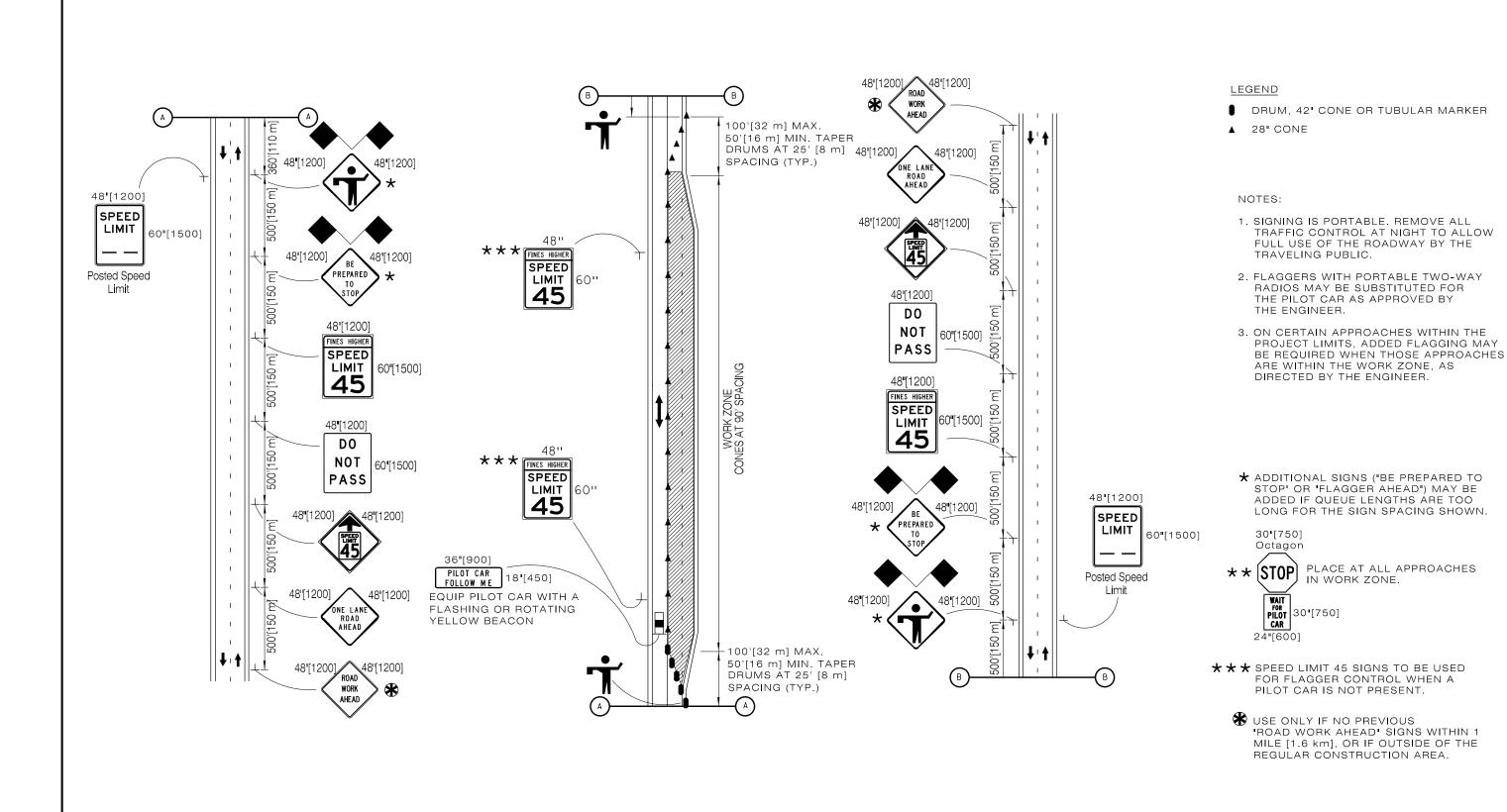
Note: Units shown in brackets [] are metric and are in millimeters (mm) unless other units are shown.

CONTROL TWO LANE

SHEET 7 of 9

STANDARD PLAN

Issued by: TRAFFIC PROGRAM ite Issued; OCTOBER, 2018



Designed by: TRAFFIC
Drawn by: JTG
Checked by: TRAFFIC
Previous Dwg. No.
703-2F

TYPICAL SIGNING FOR TWO LANE ROADWAY WITH FULL CLIMBING\PASSING LANE CLOSURE (DAYTIME OPERATIONS)

Note: Units shown in brackets [] are metric and are in millimeters (mm) unless other units are shown.

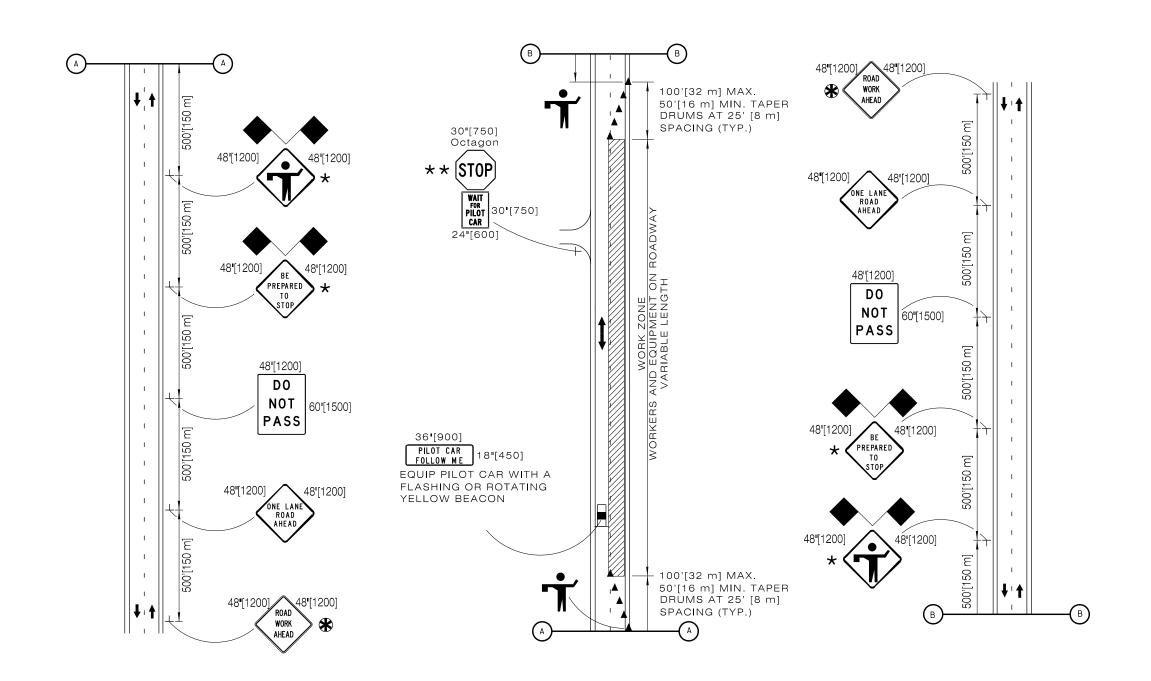
WYOMING DEPARTMENT
OF
TRANSPORTATION

CONSTRUCTION TRAFFIC CONTROL TWO LANE

703-2GSHEET 8 of 9

Issued by: TRAFFIC PROGRAM

STANDARD PLAN NUMBER



LEGEND

▲ 28" CONE

NOTE:

- 1. SIGNING IS PORTABLE. REMOVE ALL TRAFFIC CONTROL AT NIGHT TO ALLOW FULL USE OF THE ROADWAY BY THE TRAVELING PUBLIC.
- * ADDITIONAL SIGNS ("BE PREPARED TO STOP" OR "FLAGGER AHEAD") MAY BE ADDED IF QUEUE LENGTHS ARE TOO LONG FOR THE SIGN SPACING SHOWN.

30"[750] Octagon

* * (STOP)

PLACE AT ALL APPROACHES AND CROSS ROADS IN WORK ZONE.

WAIT FOR PILOT CAR 30"[750] 24"[600]

S USE ONLY IF NO PREVIOUS "ROAD WORK AHEAD" SIGNS WITHIN 1 MILE [1.6 km], OR IF OUTSIDE OF THE REGULAR CONSTRUCTION AREA.

Designed by: TRAFFIC

Drawn by: JTG Checked by: TRAFFIC
Previous Dwg. No.
703-2F

TYPICAL TRAFFIC CONTROL FOR REMOVAL OR INSTALLATION OF TRAFFIC CONTROL DEVICES WYOMING DEPARTMENT OF

CONSTRUCTION TRAFFIC CONTROL TWO LANE

703-2G SHEET 9 of 9

Issued by: TRAFFIC PROGRAM

STANDARD PLAN NUMBER

STANDARD PLAN